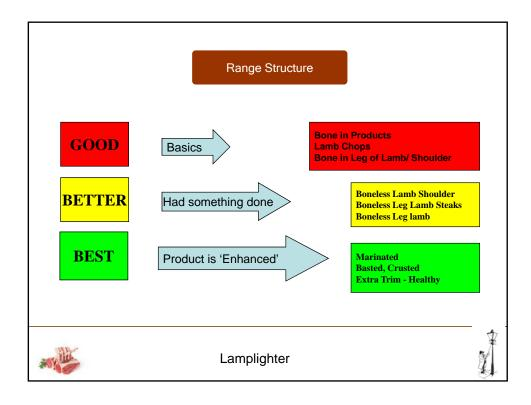


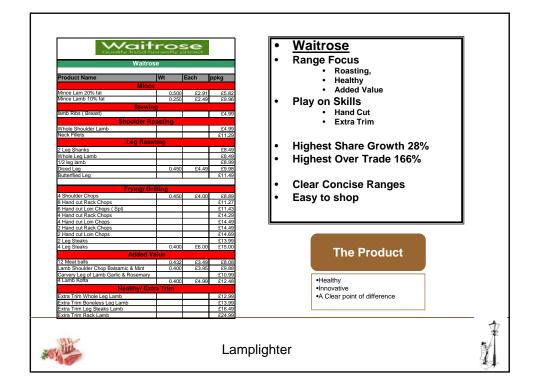
		Sainst	T	anges Sept 09	TESCO	Waitros		
PRODU	ICT		-	ASUA		Report Apple Protecting Carlo		Waitrose Most lines, 27
		No Li		No Lines 2	No Lines	No Lines		Most lines 27
Mince Stewing		2		3	1	2	-1 \	
Shoulder Roasti	20	2		2	3	2	- 1	Highest Share Growth 28%
Leg Roasting	iy	5		3	2	5	-	Highest Over Trade 166%
Frying Grilling		10		10	8	9	- 1	3
Added Value		2		3	3	4	ΠX	
Healthy		1		1	1	4		
TOTAL		25	_				-/ `	
				24	20	27		
FRESH LAMB R	12 week to	SHARE	12 Weel		VER / UNDERT	27 RADE INDEX 12 v 0 indicates overtrade)		2009
		SHARE	12 Weel		VER / UNDERTI esh Lamb Index (>100 vs T	RADE INDEX 12 V		2009 Fesh & Hied
Value %	12 week to 12 July 2008	SHARE 12 week to 12 July 2009	12 Weel £% Change		VER / UNDERTI esh Lamb Index (>100 vs T &	27 RADE INDEX 12 V 0 indicates overtrade) Total Fresh Meat		resh &
Value % TOTAL MARKET	12 week to 12 July 2008 100	6 SHARE 12 week to 12 July 2009 100	12 Weel £% Change -8.3	C O Fri	VER / UNDERTI esh Lamb Index (>100 vs T &	27 RADE INDEX 12 V 0 indicates overtrade) Total Fresh Meat Poultry Share	6	resh &
Value % TOTAL MARKET Asda	12 week to 12 July 2008 100 10.2	6 SHARE 12 week to 12 July 2009 100 11.9	12 Wee) £% Change -8.3 9.6	C Pri Ass Ass Mc Sa	VER / UNDERTI esh Lamb Index (>100 vs T & da orrisons Group insbury's	27 RADE INDEX 12 V 0 indicates overtrade) Total Fresh Meat Poultry Share 73 16 113	6	resh & hilled
Value % TOTAL MARKET Asda Morrisons Group	12 week to 12 July 2008 100 10.2 8.5	6 SHARE 12 week te 12 July 2009 100 11.9 9.5	12 Week £% Change -0.3 0.0 4.0	As Sa Co	VER / UNDERTI esh Lamb Index (>100 vs T & da arrrisons Group insbury's +op (inc. Somerfield)	27 RADE INDEX 12 V 0 indicates overtrade) Poultry Share 73 86 113 164	6	resh &
TOTAL MARKET Asda Morrisons Group Sainsbury's	12 week to 12 July 2008 100 10.2 8.5 19.6	6 SHARE 12 week to 12 July 2009 100 11.9 9.5 19.3	12 Weel £% Change -8.3 9.6 4.6 -7.5	K O Fin As S Co Tre	VER / UNDERT esh Lamb Index (>100 vs T å da da rrrisons Group insbury's -op (inc. Somerfield) sco	27 RADE INDEX 12 V O indicates overtrade) Total Fresh Meat Positry Share 73 86 113 113 114 21	6	resh & iiled 118 273
Value % TOTAL MARKET Asda Morrisons Group Sainsbury's Co-op (inc. Somerfield)	12 week to 12 July 2008 100 10.2 8.5 19.6 9.5	6 SHARE 12 week to 12 July 2009 100 11.9 9.5 19.3 0.3	12 Week £% Change -8.3 9.8 4.8 -7.5 -38.1	As As Co Te Wi	VER / UNDERTI esh Lamb Index (>100 vs T & da da da torrisons Group insbury's insbury's esp (inc. Somerfield) sco iitrose	27 RADE INDEX 12 U 0 indicates overtrade) Tetal Fresh Meat Positry Share 73 14 113 164 164 164	6	resh &
Value % TOTAL MARKET Asda Morrisons Group Sainsbury's Co-op (inc. Somerfield) Tesco	12 week to 12 July 2008 100 10.2 8.5 19.8 9.5 24.1	6 SHARE 12 week to 12 July 2009 100 11.9 9.5 19.3 0.3 24	12 Weel £% Change -0.3 0.0 4.0 -7.5 -38.1 -0.3	Ass Ass Co Te With All	VER / UNDERT esk Lamb Index (>100 vs T & da orrrisons Group insbury's -op (inc. Somerfield) soo soo tirosee IOther Multiples	27 RADE INDEX 12 V 0 indicates overtrade) Total Tresh Maat Positry Share 71 86 113 188 93 166 280	C 84 83	resh & iiled 118 273
Value % TOTAL MARKET Asda Morrisons Group Sainsbury's Ceop (inc. Somerfield) Tesoo Waitrose	12 week te 12 July 2008 100 10.2 8.5 19.6 9.5 24.1 5.3	6 SHARE 12 week te 12 July 2009 100 11.9 9.5 19.3 6.3 24 7.3	12 Week £% Change -0.3 9.0 4.0 -7.5 -38.1 -0.3 28.8	Ass Ass Co Te With All	VER / UNDERTI esh Lamb Index (>100 vs T & da da da torrisons Group insbury's insbury's esp (inc. Somerfield) sco iitrose	27 RADE INDEX 12 V 0 indicates overtrade) Total Tresh Maat Positry Share 71 86 113 188 93 166 280	6	resh &



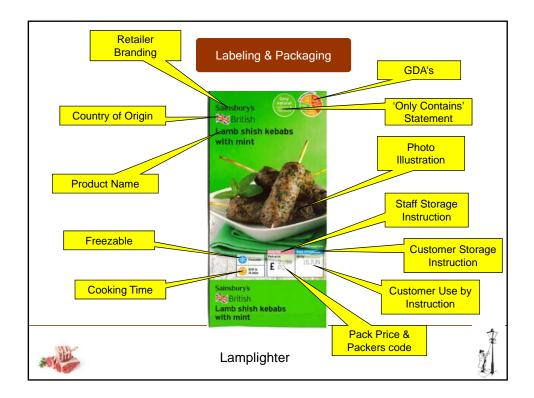


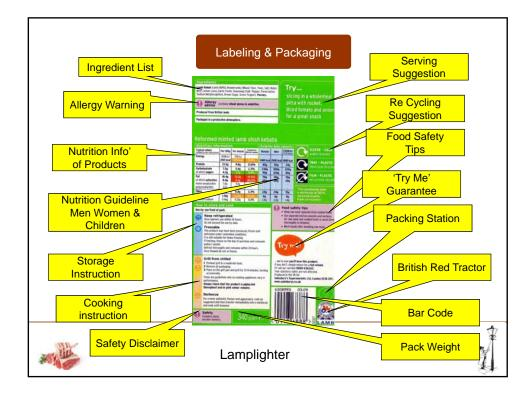





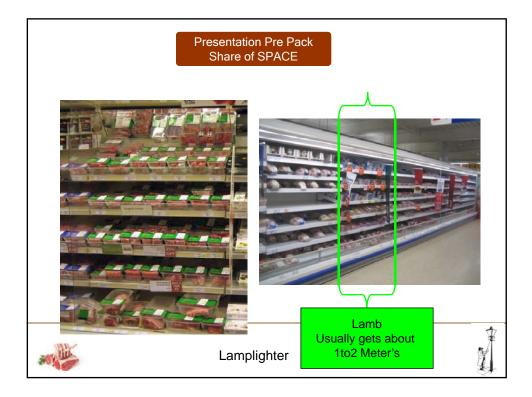


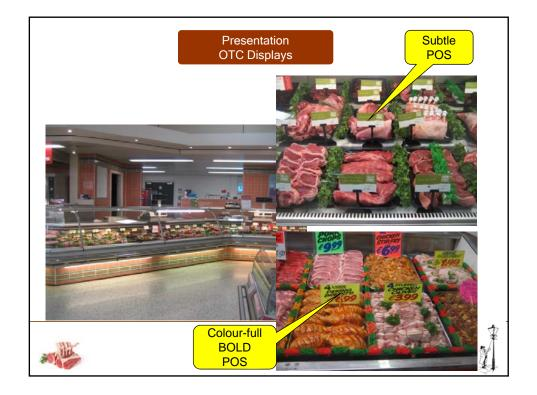






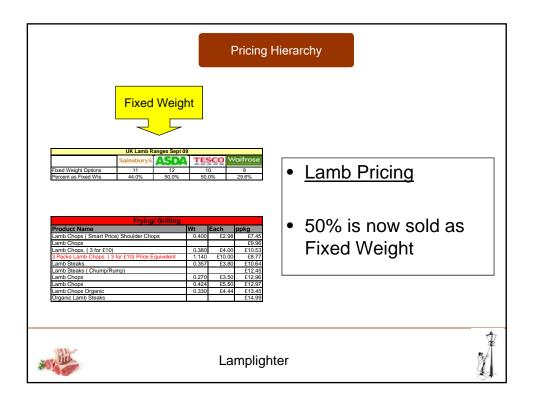












		U	K Lar	nb P	rices	Sept 0	9						
Sainsbury's					ASDA			FES	6CO	Waitrose			
SAINSBURY				Asda			Tesco			Waitrose			
													Yellow Boxes
Product Name	Wt	Each	ppkg	Wt	Each	ppkg	Wt	Each	ppkg	Wt	Each	ppkg	_
Mince 20% Fat	0.500	£2.89	£7.25		ince	5 £5.72	0.500	£1.49	£2.98	0.500	£2.91	£5.82	
Mince Lamb 10% fat									12.00	0.250	£2.49	£9.96	Cheapest on Disp
Mince Organic 18% Fat	0.400	£2.86	£7.15			€7.48	3						Chicapoot on 210
Breast of Lamb (Basic's)				Ste	wing								
Breast of Lamb (Basic's) Diced Lamb	0.400	£4.00	£4.19 £10.00	0.29	E4.2	£3.99 3 £14.41	0.347	£4.00	£3.89 £11.53	0.450	£4.49	£4.99	
Dice lamb (Be Good to Yourself)	0.315				27.25	214.4				0.450	24.40	20.00	
Lamb Stewing (Neck)						£3.98	0.400	£2.65	£6.63				
				houlde	r Roasti								
1/2 Shoulder Lamb Whole Shoulder Lamb	_		4.98	3	-	£4.98	3		£4.98 £4.98			£4.99	
Lamb Shoulder Boneless	-		7.34	1		£4.98			£8.30			24.99	The state of the second s
				Lea	loasting			•					ASDA wins
Whole Leg of Lamb	1	1	£7.99	Logi	lousing	£5.87	1	1	7.99		-	£8.49	
1/2 Leg Lamb			£7.99	à					£6.00			£8.99	every year
Lamb Shanks						£7.99	3					£8.49	
Boneless Leg Butterflied Leg	_		£10.95	5		£10.99	9						(you win every wee
Butternied Leg			£10.99	9								£11.49	
				Device	/ Grilling								
Lamb Chops (Basics) Lamb Chops X 2	0.445	£4.00		0.400	£2.9		0.224	C2 00	8.99 £12.94	0.450	£4.00	£8.89 £14.69	
amb Chops X 2	0.500	£5.00	£13.98 £10.00	0.270	E3.5	£9.96 £12.96	0.231	£2.99	£12.94 £12.97			£14.69 £14.49	
Lamb Chops				0.424			·					£14.49	and and and
Lamb Chops		1		_			_	1				£14.29	OPPICALLS DA
Lamb Cutlets	+	-	£14.49	9			1		£10.99			£11.43	LOWEST BE CRIS
Lamb Chops Organic	-	1	£11.98		1	£14.99		1					
Lamb Leg Steaks		1	£12.48	0.330	£4.4		5					£11.27	
Lamb Leg Steaks (Be good to Yourself)	0.322	£4.50	£13.98	3		£12.45	0.321	£4.00	£12.46	0.400	£6.00	£15.00	The space of the second s
Lamb Rump Steaks	_	-	£12.48	0.357	£3.8	£10.64		L				£13.99	The square a constraint of the square the square the square the square squares and the squares a
Neck Fillets	_	+	£10.68	-	I	£10.60	-	+				£11.29	4004
		•			Extra Tr			•				211.23	(Drice)
Extra Trim Whole Leg Lamb	-	r –	T	1	1	1		r	-			£12.99	Place
Extra Trim Boneless Leg Lamb			£14.99	9								£13.99	•
Extra Trim Leg Steaks Lamb	0.322	£4.50	£13.98	2		14.87		1	£13.98		_	£16.49	
Extra Trim Rack Lamb		1	1	1	1		1					£24.99	

